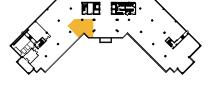


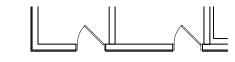
## COLUMBIA CORPORATE PARK

8830 STANFORD BLVD. COLUMBIA, MD 21045 SUITE LL20

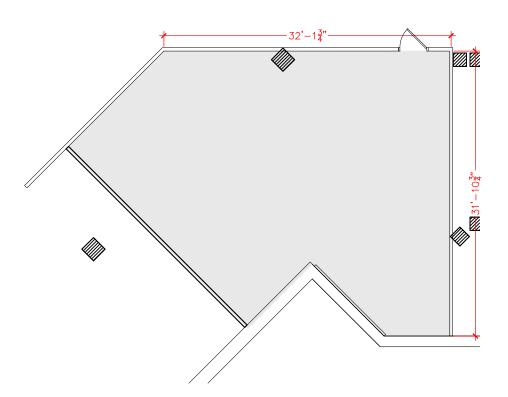
## TOTAL SF AVAILABLE -1,156 RSF (12%)

Click to access3D model









## **Floor** Plan

/